ACL Laboratories COVID-19 and Influenza Activity Report

Updated: May 1, 2022

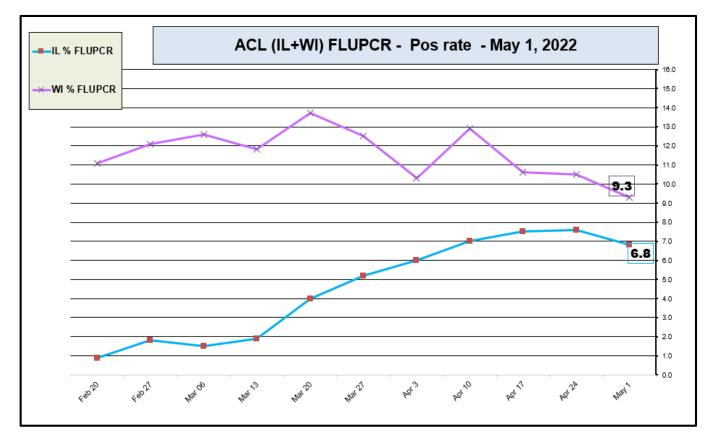




RESPIRATORY PATHOGEN PANEL MAY 2021- ARPIL 30, 2022 Positivity Rate (%)																					
MONTH	FLU A UnSub	FLU A (H1N1)	2009 H1N1	FLU A H3N2	FLU B	RSV A/B	PARA 1	PARA 2	PARA 3	PARA 4	COR 229E	COR NL63	COR OC43	COR HKU1	META	ENTERO/ RHINO	Adeno	BOCA	Legio- nella	Chla- mydia	Myco- plasma
APR 2022	0.0	0.0	0.0	2.1	0.0	0.9	0.0	0.0	2.6	0.1	2.1	1.1	3.4	0.2	10.5	9.4	1.3	0.7	0.0	0.0	0.0
MAR 2022	0.0	0.0	0.0	1.6	0.0	0.8	0.0	0.1	1.1	0.2	1.3	0.6	4.4	0.1	6.9	11.7	2.6	1.2	0.0	0.0	0.0
FEB 2022	0.0	0.0	0.0	1.3	0.0	1.4	0.0	0.0	0.0	0.2	0.7	0.0	2.1	0.0	4.8	8.0	1.9	3.2	0.0	0.0	0.0
JAN 2022	0.0	0.0	0.0	1.3	0.0	1.6	0.0	0.5	0.6	0.5	0.6	0.0	1.2	0.0	3.9	4.6	1.3	1.8	6.2	0.0	0.0
DEC 2021	0.0	0.0	0.0	2.7	0.0	4.4	0.0	0.8	1.4	1.4	0.4	0.1	1.6	0.2	2.7	11.4	2.3	4.4	0.0	0.0	0.0
NOV 2021	0.0	0.1	0.1	0.7	0.0	7.6	0.1	1.5	0.9	1.5	0.2	0.1	0.9	0.0	1.0	18.3	1.4	3.7	0.1	0.0	0.0
OCT 2021	0.0	0.0	0.0	0.0	0.0	7.8	0.0	1.6	1.2	1.0	0.1	0.0	0.4	0.0	0.3	21.0	1.2	4.0	0.2	0.0	0.0
SEP 2021	0.0	0.0	0.0	0.0	0.0	11.3	0.0	0.9	1.8	0.4	0.0	0.0	0.4	0.0	0.6	23.6	0.8	4.1	0.1	0.0	0.1
AUG 2021	0.0	0.0	0.0	0.0	0.0	13.3	0.0	1.2	6.2	0.1	0.1	0.1	0.5	0.0	0.7	14.0	1.3	3.6	0.2	0.0	0.0
JUL 2021	0.0	0.0	0.0	0.0	0.0	8.2	0.1	0.5	12.9	0.0	0.1	0.4	1.4	0.0	0.5	18.9	1.6	4.4	0.0	0.0	0.0
JUN 2021	0.0	0.0	0.0	0.0	0.0	1.9	0.0	0.3	9.6	0.0	0.3	0.4	2.4	0.0	0.1	15.8	1.1	1.8	0.0	0.0	0.1
MAY 2021	0.0	0.0	0.0	0.0	0.0	0.0	0.1	0.7	3.9	0.0	0.2	1.4	3.9	0.0	0.0	14.4	1.7	1.4	0.0	0.0	0.1

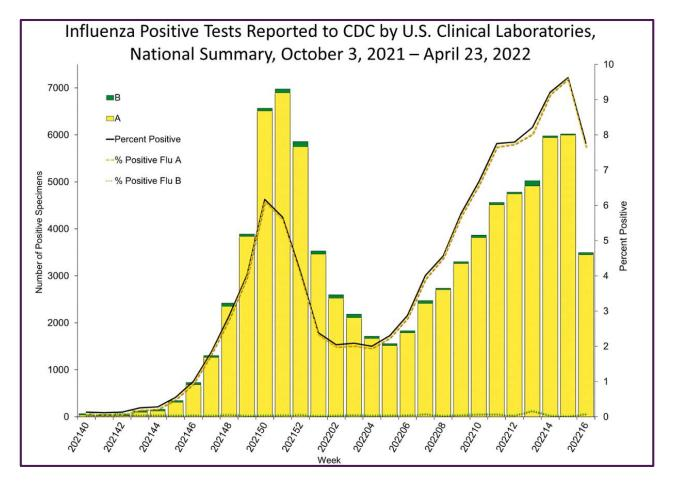
Data generated using: RPPNL (LAB9955)

ACL INFLUENZA positivity rate (JAN 2022 – May 1, 2022)

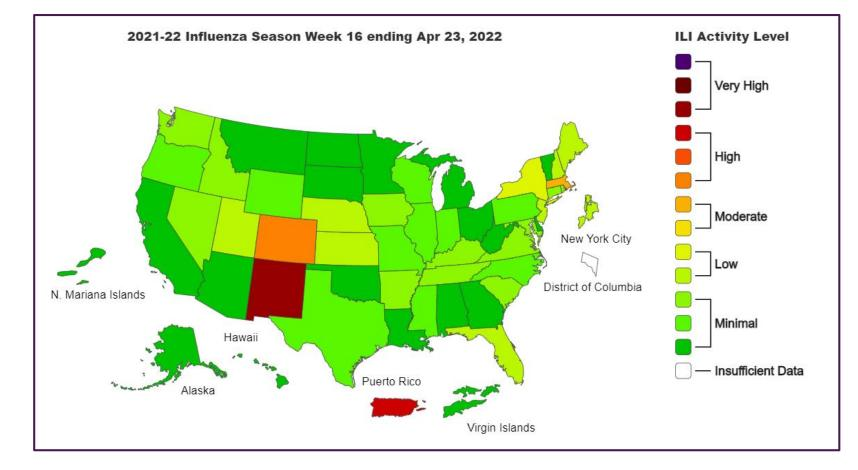


Data generated using: Respiratory Pathogen Panel (LAB9955), Influenza PCR, COVID/FLU/RSV Panel (LAB10789), COVID/Flu by PCR (LAB10889), and SARS-CoV-2/Influenza by PCR (LAB11071)

🕂 😋 Advocate Aurora Health[.]

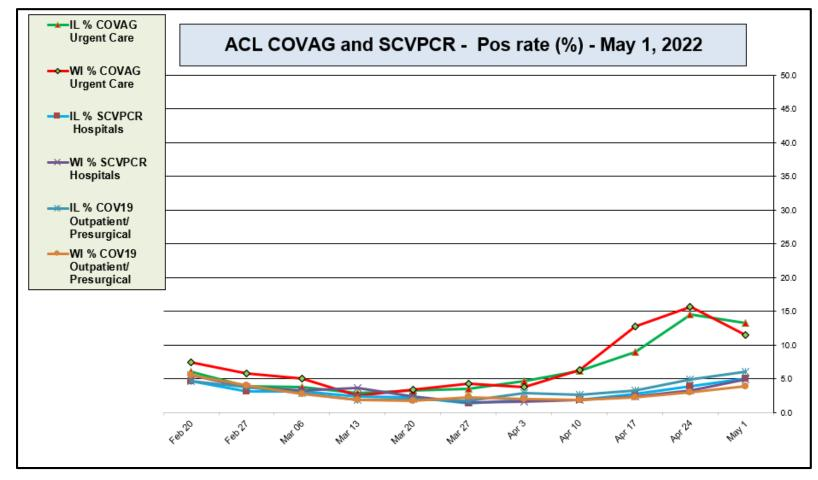


https://www.cdc.gov/



https://www.cdc.gov/

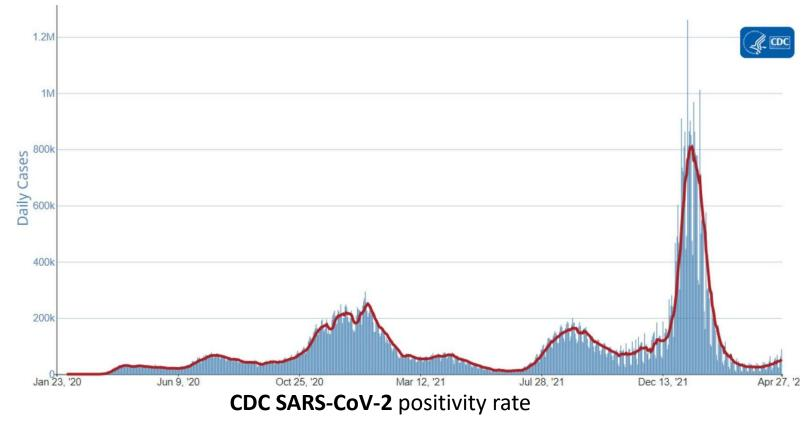
🕂 😋 Advocate Aurora Health[®]



Data generated using: RAPID SARS-COV-2 BY PCR (LAB10644) COVID-19 ANTIGEN TEST (SOFIA) (LAB10715), COVID/FLU/RSV Panel (LAB10789)

AdvocateAuroraHealth

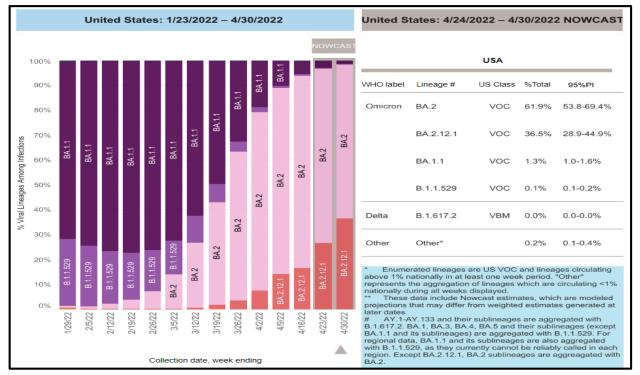
CDC- Daily COVID-19 cases in US – Jan 23 – Apr 27, 2022



https://www.cdc.gov/

🕂 😋 Advocate Aurora Health[®]

APRIL 23, 2022 – SARS-CoV-2 circulating in the Midwest based on projection by Nowcast modeling (Omicron BA 1.1-1.3% \downarrow , BA.1.1.529 – 0.1% \downarrow BA.2 – 61.9% \downarrow BA2.12.1 – 36.5% \uparrow)

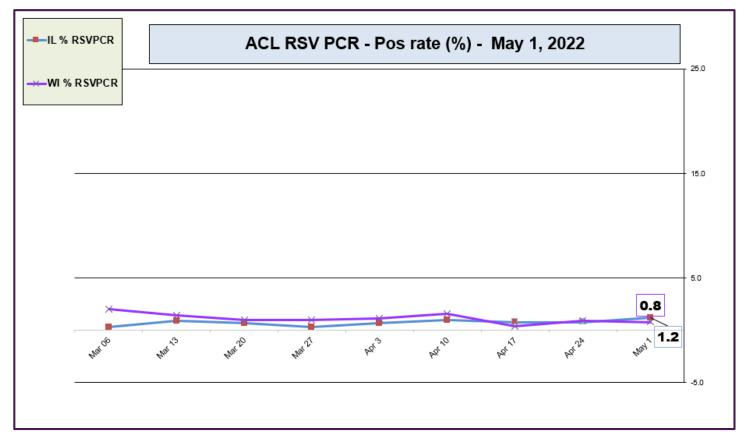


** CDC uses Nowcast model that estimates more recent proportions of circulating variants (actual sequencing data is typically delayed for 2 weeks).

https://www.cdc.gov/

🕂 😋 Advocate Aurora Health[®]

ACL RSV PCR positivity rate (Feb 2022 – May 1, 2022)



Data generated using: Respiratory Pathogen Panel (LAB9955) and COVID/FLU/RSV Panel (LAB10789)

